
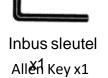


ARYA DINING TABLE





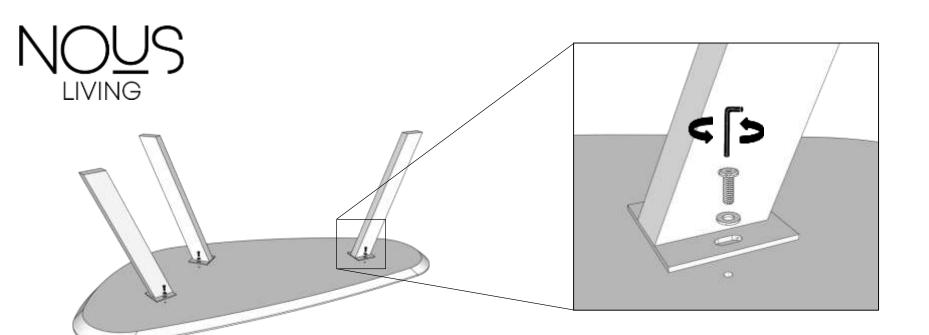


Schroeven x6 Allen Screw x6



Ringen x6 Washer x6

Montagemateriaal Accessories



Stap 1:- Leg het tafelblad ondersteboven op een zachte ondergrond. Zet alle onderdelen in elkaar zoals afgebeeld.

Step 1:- Place the table top up side down on a soft surface. Put all parts together as shown in picture.

Stap 2:- Bevestig de onderdelen door middel van de inbus sleutel.

Step 2:- Join them with the hardware.

